# SANT NIRANKARI PUBLIC SCHOOL AVTAR ENCLAVE, PASCHIM VIHAR CLASS-PRE PRIMARY

#### **SUMMER HOLIDAYS HOMEWORK 2022-23**

ITS SUMMER TIME, SCHOOL VACATION HAS BEGUN
TIME TO BEAT THE TYRANNY OF SUN AND HAVE SOME FUN!
SO, STAY AT HOME AND ENJOY THE SUMMER BREAK, HAVE
LONGER PLAY HOURS, EXPLORE THE VIRTUAL WORLD, MEET YOUR
FRIENDS AT A CLICK OF BUTTON, PICK UP YOUR FAVOURITE BOOK,
FUN FILLED SESSIONS WITH GRANDPARENTS AND HOLIDAY'S
HOMEWORK. ENJOY EVERY BIT OF IT.
STAY HOME. STAY SAFE. STAY HAPPY.

LET YOU AND US BE GLAD THAT YOU ARE A BRAINITE.

WISH YOU ALL HAPPY AND HEALTHY HOLIDAYS!

YOUR SPECIAL VOICE COULD REACH A SOUL,

TO HELP US FIND OUR SPECIAL GOAL.

THAT PERFECT HEART THAT'S BORN TO TEACH,

WHO FEELS NO ONE IS OUT OF REACH.

YOUR PASSION REACHED INTO OUR MIND,

TO HELP US SEE WHAT WE COULD FIND.

SO AS YOU LEAVE AND STEP AWAY,

WE FEEL A SADNESS ON THIS DAY.



- DON'T KEEP THE TAP RUNNING WHILE WASHING YOUR HANDS.
- EAT SLOWLY AND APPRECIATE EVERY BITE OF YOUR CHILD.
- SWITCH OFF ALL THE FANS AND LIGHTS WHEN NOT IN USE.
- FEED BIRDS OR STRAY ANIMALS.
- WHEN IT RAINS, LOOK FOR RAINBOWS, WHEN ITS DARK, LOOK FOR STARS.
- "SMILE IN THE MIRROR. DO THAT EVERY MORNING AND YOU'LL START TO SEE A BIG DIFFERENCE IN YOUR LIFE."
- KEEPING YOUR BELONGINGS IN THEIR PLACES.
- ARRANGE YOUR SHOES IN THE SHOE RACK.
- HELP YOUR MOTHER TO MAINTAIN YOUR WARDROBE.
- ARRANGE THE TABLE FOR THE DINNER WITH YOUR MOTHER.
- GO OUT IN THE EVENING WITH YOUR DAD, WALK, JOG OR DO SOME EXERCISE TO KEEP YOURSELF FIT.
- HAVE ATLEAST TWO MEALS TOGETHER.

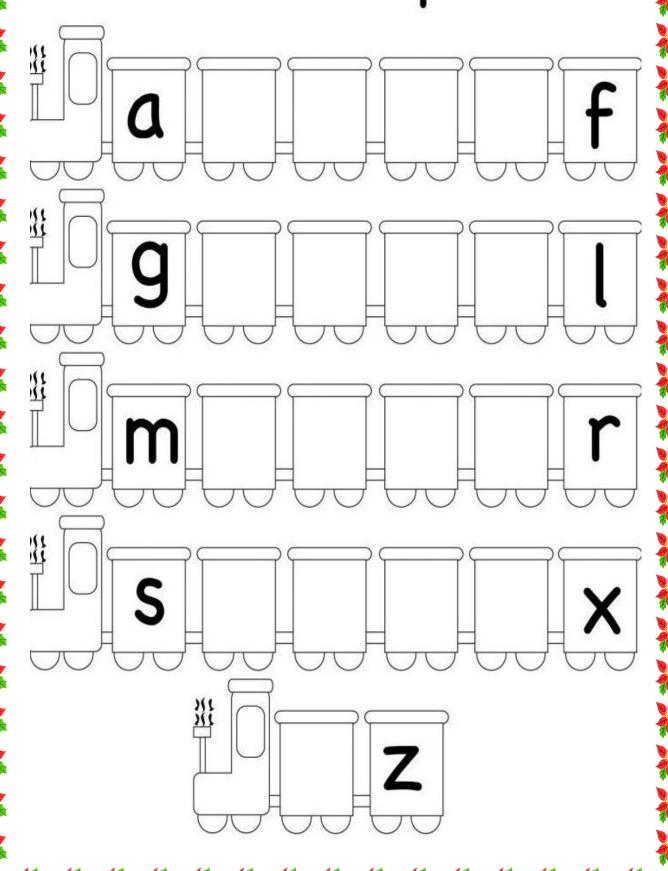
**WISHING YOU A FABULOUS SUMMER BREAK!!!!!** 







# Finish the alphabet.




### **Phonics**

#### **Vowels and Consonants**


Direction: Say the sound. Colour the vowels red and consonants green.





कृतियां












रंग बिरंगी दालो की सहायता से कोई दो कृतियाँ बनाइए एंव उनका पहला वर्ण लिखिए।

# मिलान करो

क	ख	ग	घ
क	ख	ग	घ
क	ख	J	घ







Name\_\_\_\_

## Can you Dab?

Dab the correct number or color with a crayon.

	(18)(17)(19)
14 (12) (13)	6 7 5
(13) (12) (14)	(12)(20)(14)
(10) (17) (16)	(18)(20)(19)

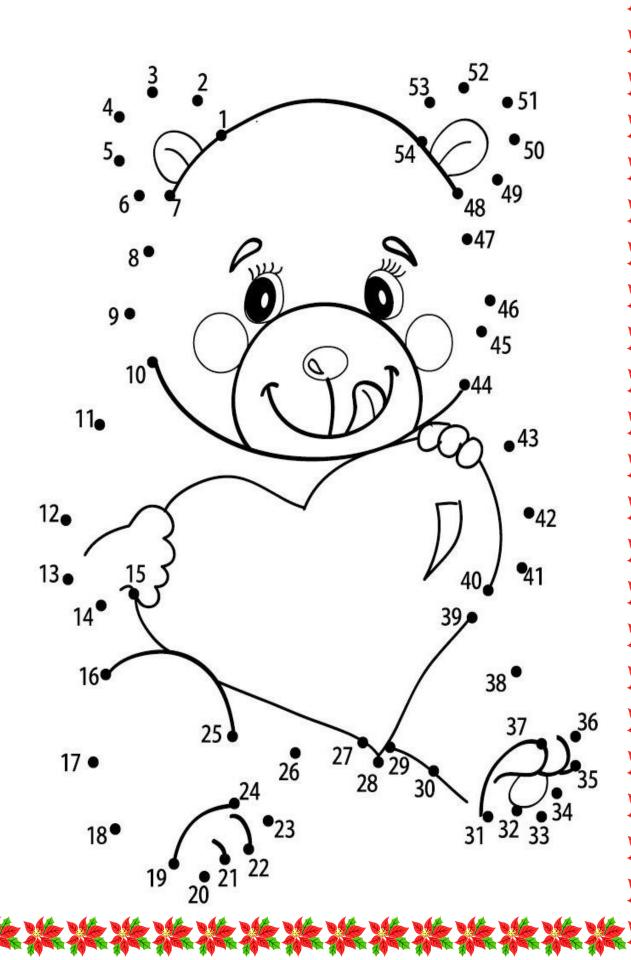
# **Spot the Difference 4**

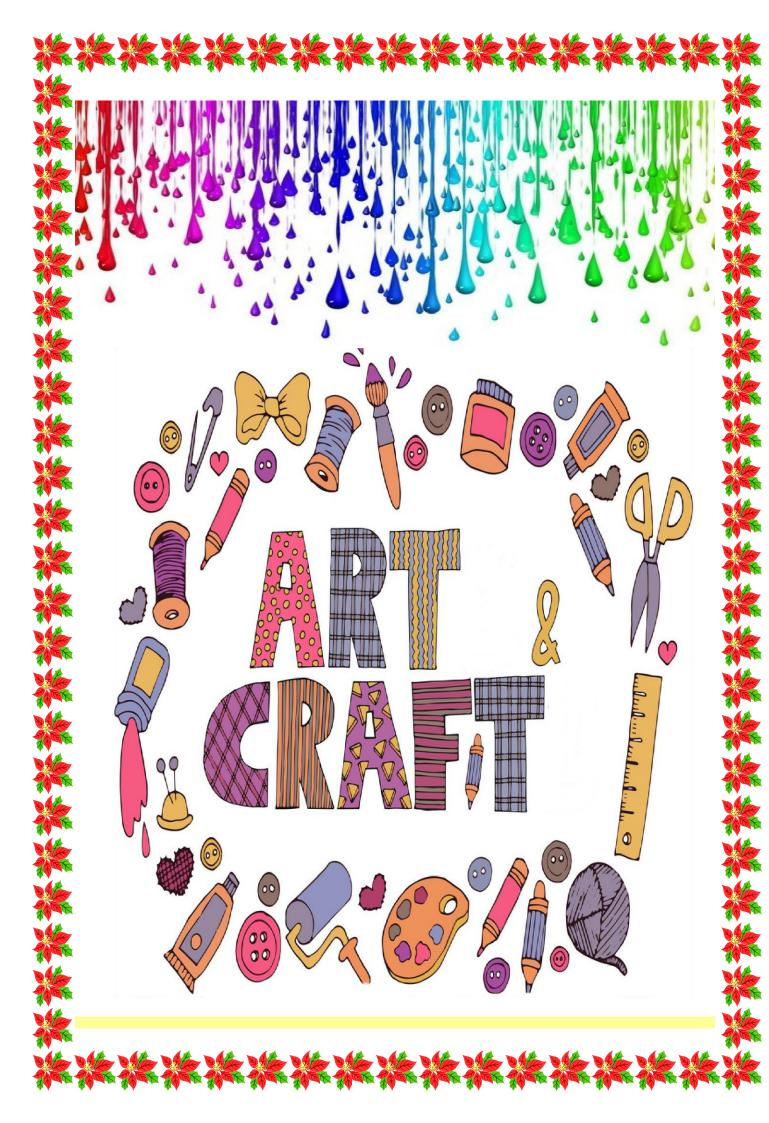


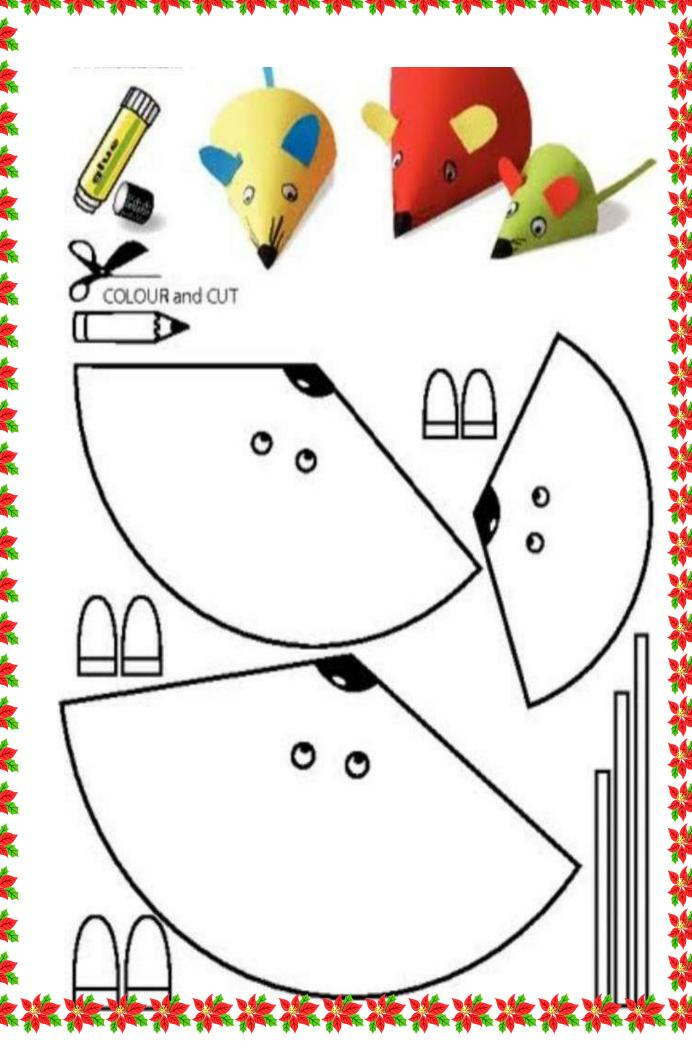
FIND 10 DIFFERENCES



#### JOIN THE DOTS 1-54 AND COLOUR THE PICTURE.









CREATE A SMALL GARDEN AS SHOWN (for reference), ON AN A3 SHEET, USING THUMB AND TIP PRINTING:





You can refer to the image shown below for an idea:

