### SANT NIRANKARI PUBLIC SCHOOL AVTAR ENCLAVE PASCHIM VIHAR CLASS – I CHAPTER – 2

(COMPUTER: OUR USEFUL FRIEND)

DATE: 09/05/2020 SUBMISSION DATE: 15/05/2020



Targeted Skill Set: Ability to list benefits & uses of computers.



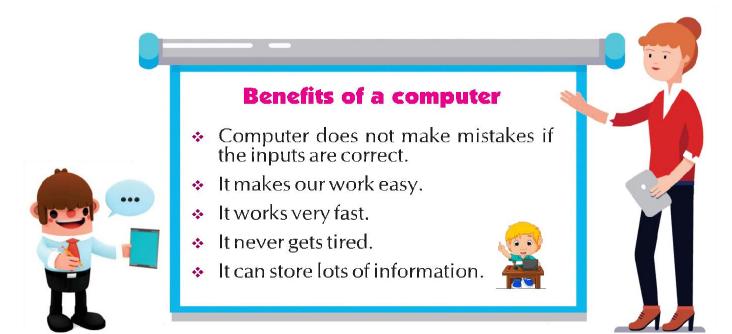


Dear student, by the end of this chapter, you will be able to:

- List at least 5 benefits of computers.
- List at least 6 areas where computers are found
- List at least 10 uses of computers.

In the previous chapter we learnt about machines. We also learnt that computer is most intelligent of all the machines because it can perform a variety of tasks.

In this chapter, we shall look at the benefits of computers and various tasks which we can do using computers.



### **Uses of Computer**

Children! where have you seen computers?

Computers are used at homes and in almost every industry. For example:















### How computers help us?

Since computers can do a variety of tasks, they help us and entertain us in many ways. Some examples are given below:






2.Playing games like car race, chess, etc.



3.Doing mathematical calculations.



4. Typing stories and poems.













8. Planning our holidays.





| Ask your parents, how computers help them in their day to day life and lissome uses below. |   |  |  |  |
|--|---|--|--|--|
|  | _ |  |  |  |
|  | _ |  |  |  |
|  |   |  |  |  |
|  |   |  |  |  |
|  |   |  |  |  |



## 🌆 I have learnt...

- ♦ Computer does not make mistakes.
- ♦ Computer works fast and never gets tired.
- ♦ Computer can store a lot of information.
- ♦ Computers are used at homes & various industries like banks, hospitals etc.
- Computers entertain us and help us in many ways.



# **Exercise**

### A. Choose the correct answer.

| 1. | Computer does not make        |                 |  |
|----|-------------------------------|-----------------|--|
|    | a) Calculations               | b) Mistakes     |  |
| 2. | A computer works very         | _•              |  |
|    | a) Fast                       | b) Slow         |  |
| 3. | A computer can store a lot of | •               |  |
|    | a) Instructions               | b) Mistakes     |  |
|    | c) Information                | d) All of these |  |

| 4.   | Computers are                                     | e used in <sub>-</sub>   |  | •   |   |   |  |
|------|---|--|--|---|---|---|--|
|      | a) Schools  |  |  | b   | ) Hospitals   |   |  |
|      | c) Banks  |  |  | d   | l) All of these   |   |  |
| 5.   | We can  |  | on a   | ompu  | ter.  |   |  |
|      | a) Do online s                                    | hopping  |  | b   | ) Dance   |   |  |
|      | c) Boil milk                                      |  |  | d   | l) Fly  |   |  |
| 6.   | We can type _                                     |  | usi  | ing coi   | nputers.  |   |  |
|      | a) Poems  |  |  | b   | ) Stories   |   |  |
|      | c) Letters  |  |  | d   | l) All of these   |   |  |
| 7.   | We can buy tl                                     | hings  |  | _ using   | g computers.  |   |  |
|      | a) Offline  |  |  | b   | ) Online  |   |  |
| Tic  | k (✓) the corr                                    | ect stater   | nent and   | cross   | (×) out the wron  | ng one:   |  |
| 1.   | A computer so                                     | ometimes   | makes mis  | itakes.   |   |   |  |
| 2.   | A computer de                                     | oes not ge   | et tired.  |   |   |   |  |
| 3.   | A computer st                                     | ores a lot   | of inform  | ation.  |   |   |  |
| 4.   | Computers car                                     | nnot do n  | nathemati  | cal cal   | culations.  |   |  |
| 5.   | Schools do no                                     | t need co  | mputers.   |   |   |   |  |
| 6.   | Computers car                                     | nnot perf  | orm a vari   | ety of  | tasks.  |   |  |
| Fill | in the blanks                                     |  |  |   |   |   |  |
| ln   | formation,  | Tired,   | Easier,  | Play  | Computer,   | Inputs  |  |
| 1.   | Computer ma                                       | kes our w  | ork  |   |   |   |  |
| 2.   |   |  |  |   |   |   |  |
|      |   |  |  |   | ·   |   |  |
| 4.   | It does not ma                                    | ake mistak   | $pprox$ es if the $\_$   |   | are correct.  |   |  |
|      |   |  |  |   |   |   |  |
| 6.   | We can draw                                       | pictures o   | n a  |   | like cartoons, gre  | eting cards   | etc.   |
|      | 5. 6. 7. Tic. 1. 2. 3. 4. 5. 6. In 1. 2. 3. 4. 5. | a) Schools c) Banks 5. We can a) Do online s c) Boil milk 6. We can type a) Poems c) Letters 7. We can buy th a) Offline  Tick (/) the corr 1. A computer scal 2. A computer st 4. Computers can 5. Schools do no 6. Computers can 5. Schools do no 6. Computers can 5. Computer ma 2. Computer ma 2. Computer nex 3. Computer can 4. It does not ma 5. We can | c) Banks  5. We can  a) Do online shopping c) Boil milk  6. We can type  a) Poems c) Letters  7. We can buy things  a) Offline  Tick (/) the correct stater  1. A computer sometimes  2. A computer does not get  3. A computer stores a lot  4. Computers cannot do not  5. Schools do not need co  6. Computers cannot perfect  Fill in the blanks:  Information, Tired,  1. Computer makes our wo  2. Computer never gets  3. Computer can store a lot  4. It does not make mistak  5. We can   1. We can  1. We can  1. Computer nakes our wo  2. Computer nakes our wo  3. Computer nakes our wo  4. It does not make mistak  5. We can | a) Schools c) Banks  5. We can on a can also also possible milk  6. We can type using also poems c) Letters  7. We can buy things also poems a) Offline  Tick (/) the correct statement and also poems also poem | a) Schools c) Banks  5. We can on a computation on a computation on a computation of the blanks:  a) Do online shopping book of the blanks:  a) Do online shopping book of the blanks:  b) Computer sometimes makes mistakes.  c) Letters using a computer sometimes makes mistakes.  c) Letters using a computer sometimes makes mistakes.  c) A computer sometimes makes mistakes.  c) A computer sometimes makes mistakes.  c) A computer stores a lot of information.  d) Computers cannot do mathematical calculations.  fill in the blanks:  Information, Tired, Easier, Play  1. Computer makes our work  2. Computer never gets  3. Computer can store a lot of  4. It does not make mistakes if the  5. We can games on computers. | a) Schools c) Banks d) All of these  5. We can on a computer. a) Do online shopping c) Boil milk d) Fly  6. We can type using computers. a) Poems c) Letters d) All of these  7. We can buy things using computers. a) Offline b) Online  Tick (/) the correct statement and cross (×) out the wrown and the computer sometimes makes mistakes. 2. A computer sometimes makes mistakes. 2. A computer stores a lot of information. 4. Computers cannot do mathematical calculations. 5. Schools do not need computers. 6. Computers cannot perform a variety of tasks.  Fill in the blanks:  Information, Tired, Easier, Play Computer, 2. Computer makes our work 2. Computer never gets 3. Computer can store a lot of 4. It does not make mistakes if the are correct. 5. We can games on computers. | a) Schools c) Banks d) All of these  5. We can on a computer. a) Do online shopping b) Dance c) Boil milk d) Fly  6. We can type using computers. a) Poems b) Stories c) Letters d) All of these  7. We can buy things using computers. a) Offline b) Online  Tick (/) the correct statement and cross (X) out the wrong one:  1. A computer sometimes makes mistakes. 2. A computer does not get tired. 3. A computer stores a lot of information. 4. Computers cannot do mathematical calculations. 5. Schools do not need computers. 6. Computers cannot perform a variety of tasks.  Fill in the blanks:  Information, Tired, Easier, Play Computer, Inputs  1. Computer makes our work 2. Computer never gets 3. Computer can store a lot of 4. It does not make mistakes if the are correct. |

D. Identify and write the name of the area in the blank boxes where computers are used commonly:











Create a scrap book of a few pages and paste pictures that show different uses of computers.

Teacher's Signature : \_\_\_\_\_

Teacher's Remark: ☆☆☆☆☆




### **Beyond the Book**

https://www.technokids.com/samples/free-computer-lessons-for-kids.aspx https://itstillworks.com/12318041/uses-of-the-computer-for-kids

Subject : English Assignment

Date of Given : - 06.05.2020 Date of Submission :- 06.05.2020





Rima : Let's eat something.

Robit : I have an apple. Rima: What's the colour of the

apple?

Robit : Red.

Rima: I have a yellow banana.

Let's eat it. (Rima eats the banana and throws the

peel on the floor.)

Rohit : It's a bad habit. Pick it up.

Rima : (laughing) I have no time.

(runs and steps on the peel and slips)

Rohit : (helps her to get up)

Now, pick it up and put it in the dustbin.

Rima: You are right.

Where's the dustbin?

Rohit : It's there. Read what is written on it.

Rima: (loudly) Keep the place clean.



| AVTAR ENC  | NKARI PUBLIC SCHOOL<br>LAVE , PASCHIM VIHAR<br>ASS - I |
|--|--|
|  | JECT-ENGLISH   |
| Date of Given:   | -06-05-2020<br>Date of Submission:-06-05-2020          |
| and the same of th | At The Zoo<br>lord bank                                |
| 1. cat   | 6. butterfly   |
| 2. bird  | 7. cage  |
| 3. tiger   | 8. tree  |
| 4. lion  | 9. apple   |
| 5. bee   | 10. banana   |

Subject : English
Assignment

Date of Given : - 09.05.2020 Date of Submission :- 11.05.2020

| W  | RITTEN   |
|----|--|
| R  | EAD AND ANSWER   |
| *  |  |
| 1. | There is a (cat/lion) in the cage.                             |
| 2. | Rohit has an (apple/banana).                                   |
| 3. | Rima has a (apple/banana).                                     |
| 4. | What is written on the dustbin? [Tick (✓) the correct answer.] |
|    | (a) Keep the place clean. (b) Make the place dirty.            |



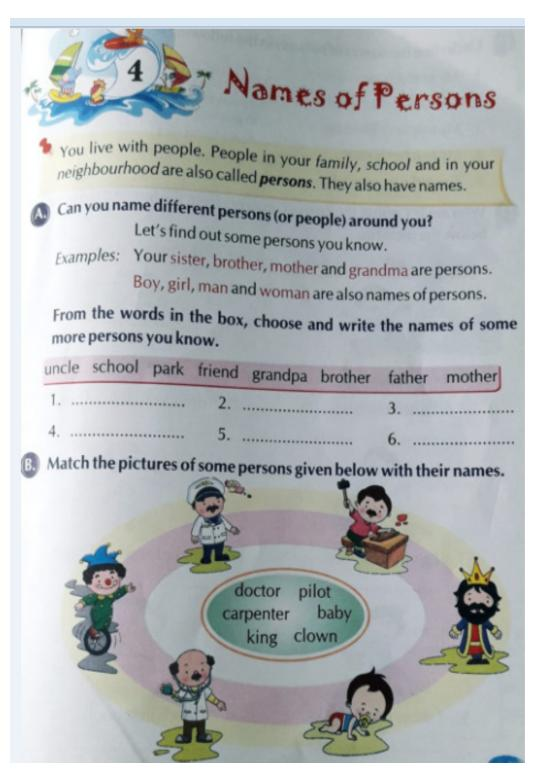
#### **LET'S SING AND RECITE**

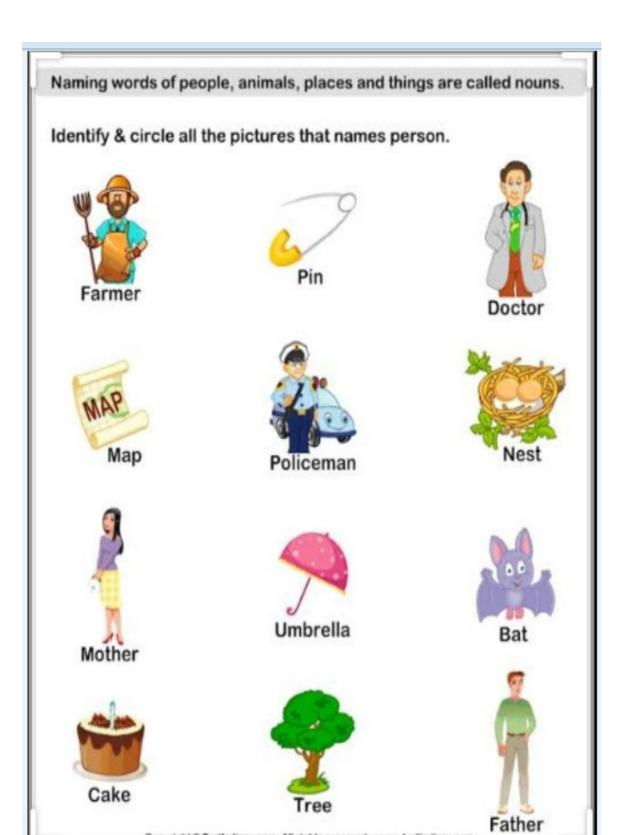
Activity – Draw a sketch of your Granny / Grandmother.



Subject : English
Assignment

Date of Given : - 11.05.2020 Date of Submission :- 11.05.2020






Subject : English Assignment

Date of Given : - 12.05.2020 Date of Submission :- 12.05.2020

| All places have names.  Examples: school, libra                       | nes of Places  |
|---|--|
| Look at the pictures and circle the brackets. Then, write them in the | CONTROL OF THE PARTY OF THE PAR |
| 1. A boy plays in the   | to the(zoo, school)  |
| 4. Childr   | en play on the   |
|   |  |
| 1. I go to school every day.  | VALUE CORNER   |
| 2. The park has many swings.  | During your visit to public places, like a zoo or a garden, where do you throw trash?  |
| 3. Isleep in my bedroom.  | (a) wherever you like (b) in the dustbin   |
| 4. Mother cooks in the kitchen.                                       | (c) out of the gate  |

Subject : English
Assignment

Date of Given : - 13.05.2020 Date of Submission :- 13.05.2020



| <ol> <li>Tick (✓) the correct names of p</li> <li>1. I saw many animals in the ga</li> </ol> | laces.  |
|--|---|
| 2. This park/kitchen has man   | irden/zoo .   |
| 3. Igo to the hospital/park w  | ny trees.   |
| 4. I play in the garden (mg)   | nen I am sick.  |
| Iplay in the garden/roof w     My road/school is very far.                                   | ith my friend.  |
| Colour the balloons and caps in  | the picture.  |
| 36.00  | 9   |
| TO COMPANY   | VALUE CORNER  |
|  | On your birthday, your  |
| (0)  | mother prepares a number of                                   |
|  | dishes but does not prepare your favourite 'momos'.           |
|  | What do you do?   |
|  | (a) Thank your mother for preparing so many delicious dishes. |
|  | (b) Don't talk to your mother.                                |
| Dres (   | (c) Don't taste any dish.                                     |
| Write the names of four things a above picture.  Things                                      | and four persons you can see in the                           |
| 3111183  | Persons   |
| ••••••   |   |
|  |   |
|  |   |
|  |   |
|  | 10  |

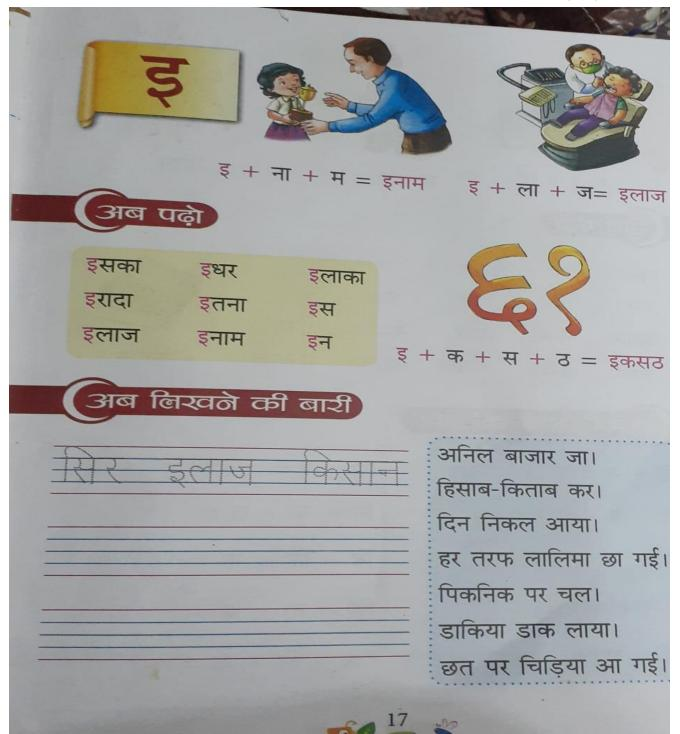
CLASS - I

SUBJECT: HINDI ASSIGNMENT

**ASSIGNMENT DATE: 07/05/20** 

**SUBMISSION** 

DATE: 07/05/20











### हिरन

# अब पढ़ो

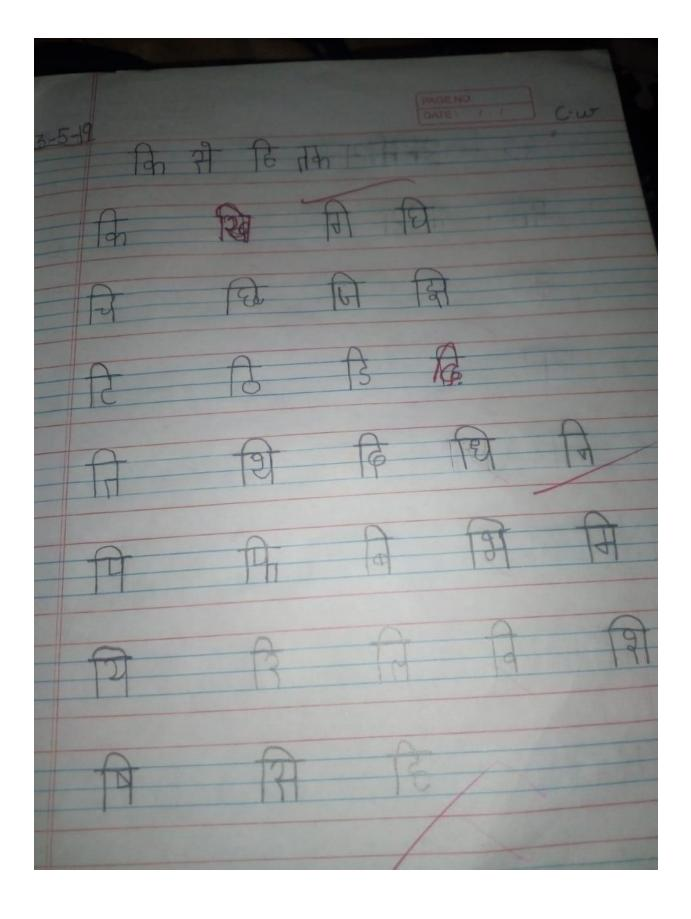
| फिर   | चिर   | खिल   | दिन    | सिर    |
|-------|-------|-------|--------|--------|
| गिन   | पिन   | मिल   | सिल    | बिन    |
| सितार | निकट  | हिरन  | दिवस   | बारिश  |
| विकट  | हिसाब | किताब | बिटिया | नारियल |

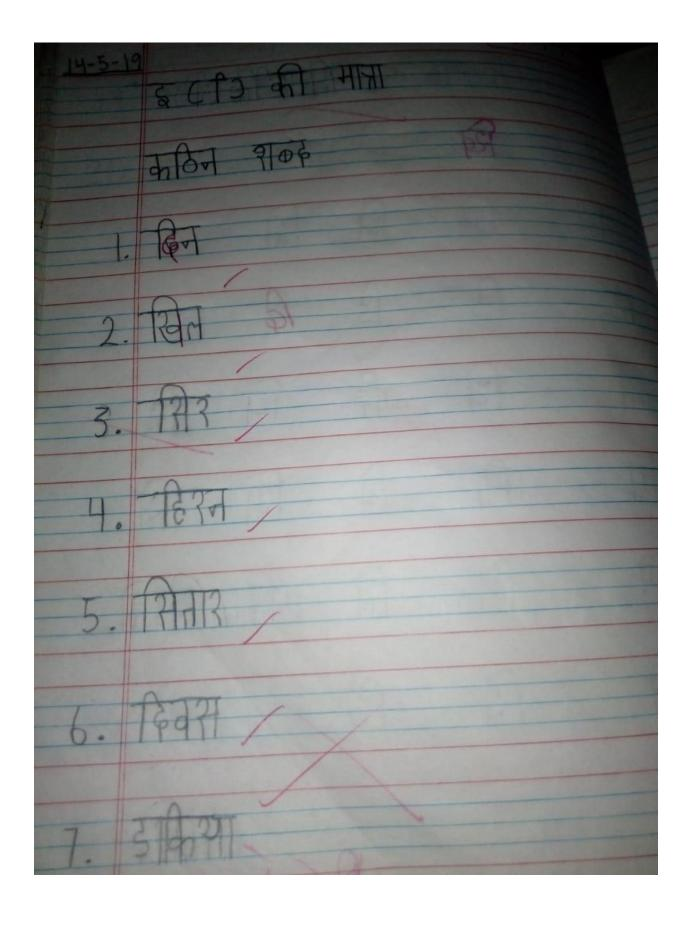



किताब


# अब लिखने की बारी

| दि + न = **************             | सि + र = ********************************* |
|-------------------------------------|--|
| नि + क + ट = ·····                  | नि + क + ल =                               |
| सि + ता + र =                       | बि + टि + या =                             |
| हि. + र + न =                       | कि + ता + ब =                              |
| ਹਿਰ + <i>ਜ</i> ਰ = <sup></sup> ਧਿ - | ।<br>⊦ ਲ ⊥ ਹਿ ⊥ ਲ −                        |










CLASS - I


SUBJECT: HINDI ASSIGNMENT

**ASSIGNMENT DATE: 07/05/2020** 

**SUBMISSION** 

DATE: 09/05/2020





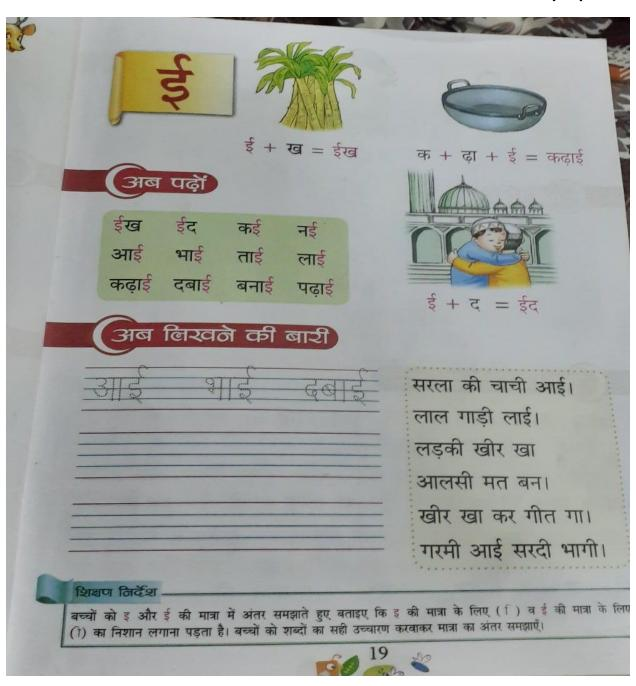
|   | अभ्यास                                  |                      |
|---|---|----------------------|
| क. सचिन लाया-  साइकिल    सितार    ख. अचानक आया-  गिरगिट    सियार    रिसयार    सियार    रिसयार    सियार    रिसयार    रिसयार    सियार    रिसयार    सियार    रिसयार    रिसयार    सियार    रिसयार    रिसयार    रिस्यार    सियार    सियार    रिस्यार    सियार    रिस्यार    सियार    रिस्यार    सियार    रिस्यार    सियार    रिस्यार    सियार    रिस्यार    सियार    सियार    रिस्यार    सियार    रिस्यार    सियार    रिस्यार    सियार    सियार    रिस्यार    सियार    सिय | 1. चित्र देखकर सही उत्तर का गोला ( )    | भरिए।                |
| ख. अचानक आया-  गिरगिट   |   |                      |
| ख. अचानक आया-  गिरगिट   |   |                      |
| गिरगिट (सयार )  2. सही शब्द छाँटकर खाली स्थान में लिखिए।  क. किसान लाया। (खिटया / गिटार)  ख. खिटया पर खा। (दिलया / सितार)  ग. खिटया बिछाकर भगाया। (गिरगिट / सियार)  3. बोलकर पिढ़ए और 'इ' की मात्रा (ि) वाले शब्द छाँटकर लिखिए अखिल लाया साइकिल, सिचन लाया सितार।   |   | सितार 🔾              |
| <ol> <li>सही शब्द छाँटकर खाली स्थान में लिखिए।</li> <li>क. किसान लाया। (खटिया / गिरार)</li> <li>ख. खटिया पर रखा। (दिलया / सितार)</li> <li>ग. खटिया बिछाकर भगाया। (गिरगिट / सियार)</li> <li>बोलकर पढ़िए और 'इ' की मात्रा (ि) वाले शब्द छाँटकर लिखिए अखिल लाया साइकिल, सचिन लाया सितार।</li> </ol>  | ख. अचानक आया-                           |                      |
| <ol> <li>सही शब्द छाँटकर खाली स्थान में लिखिए।</li> <li>क. किसान लाया। (खटिया / गिरार)</li> <li>ख. खटिया पर रखा। (दिलया / सितार)</li> <li>ग. खटिया बिछाकर भगाया। (गिरगिट / सियार)</li> <li>बोलकर पढ़िए और 'इ' की मात्रा (ि) वाले शब्द छाँटकर लिखिए अखिल लाया साइकिल, सचिन लाया सितार।</li> </ol>  |   | half story land      |
| क. किसान लाया। (खटिया / गिरार) ख. खटिया पर रखा। (दिलया / सितार) ग. खटिया बिछाकर भगाया। (गिरगिट / सियार) 3. बोलकर पढ़िए और 'इ' की मात्रा (ि) वाले शब्द छाँटकर लिखिए अखिल लाया साइकिल, सिचन लाया सितार।   | गिरगिट 🔾                                | सियार 🔘              |
| ख. खटिया पर रखा। (दिलया / सितार)  ग. खटिया बिछाकर भगाया। (गिरगिट / सियार)  3. बोलकर पढ़िए और 'इ' की मात्रा (ि) वाले शब्द छाँटकर लिखिए अखिल लाया साइकिल, सिचन लाया सितार।  | 2. सही शब्द छाँटकर खाली स्थान में लिखिए | (I                   |
| ग. खटिया बिछाकर भगाया। (गिरगिट / सियार)  3. बोलकर पढ़िए और 'इ' की मात्रा (ि) वाले शब्द छाँटकर लिखिए अखिल लाया साइकिल, सचिन लाया सितार।  | क. किसान """ लाया।                      | (खटिया / गिटार)      |
| 3. बोलकर पढ़िए और 'इ' की मात्रा (f) वाले शब्द छाँटकर लिखिए<br>अखिल लाया साइकिल, सचिन लाया सितार।  | ख. खटिया पर "" रखा।                     | (दलिया / सितार)      |
| अखिल लाया साइकिल, सचिन लाया सितार।  | ग. खटिया बिछाकर """ भगाया।              | (गिरगिट / सियार)     |
|   | अखिल लाया साइकिल, सचिन लाया सितार।      | ले शब्द छाँटकर लिखिए |
|   |   |                      |

CLASS - I

SUBJECT: HINDI ASSIGNMENT

ASSIGNMENT DATE: 12/05/2020 SUBMISSION

DATE: 12/05/2020



# ई-ो







### मछली

# अब पढ़ो

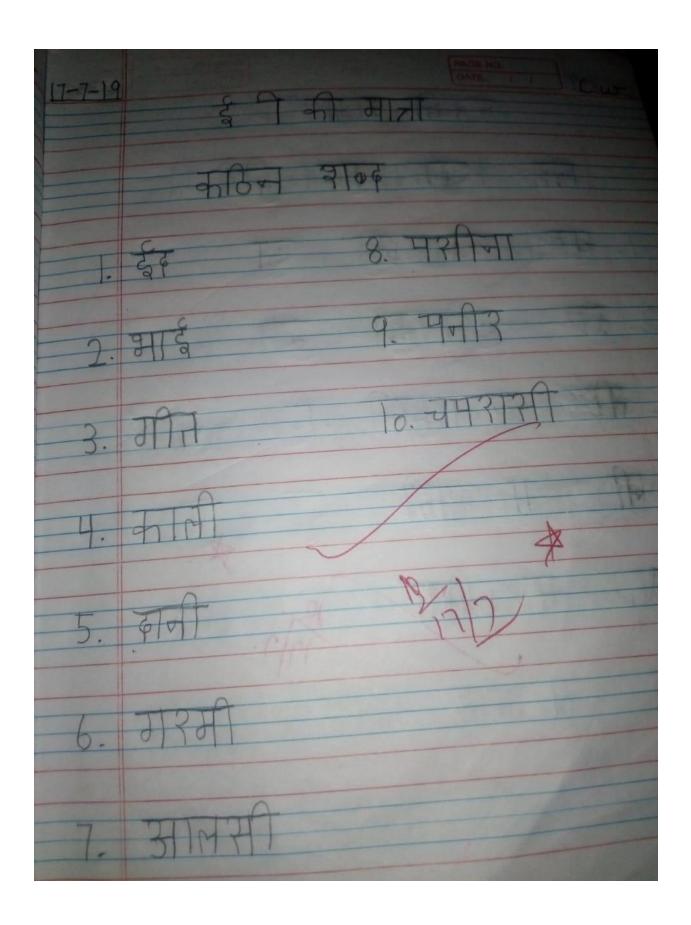
| दादी  | चाची  | मील  | पानी | काली   |
|-------|-------|------|------|--------|
| नीम   | गरमी  | गीत  | जीत  | कील    |
| माली  | दानी  | नली  | दीपक | असली ं |
| महीना | पसीना | सरदी | पनीर | लकड़ी  |

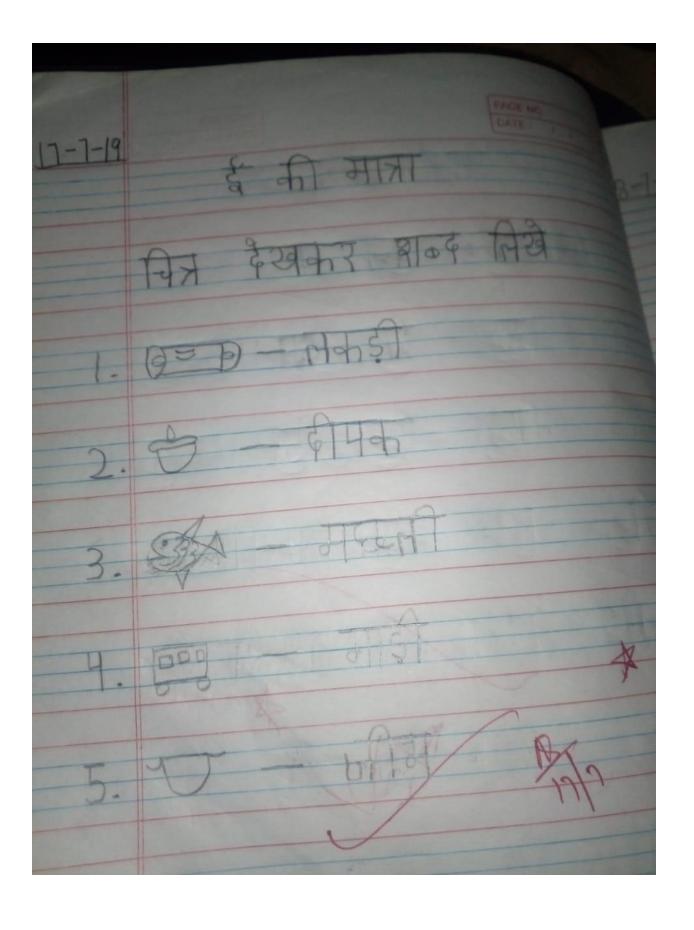


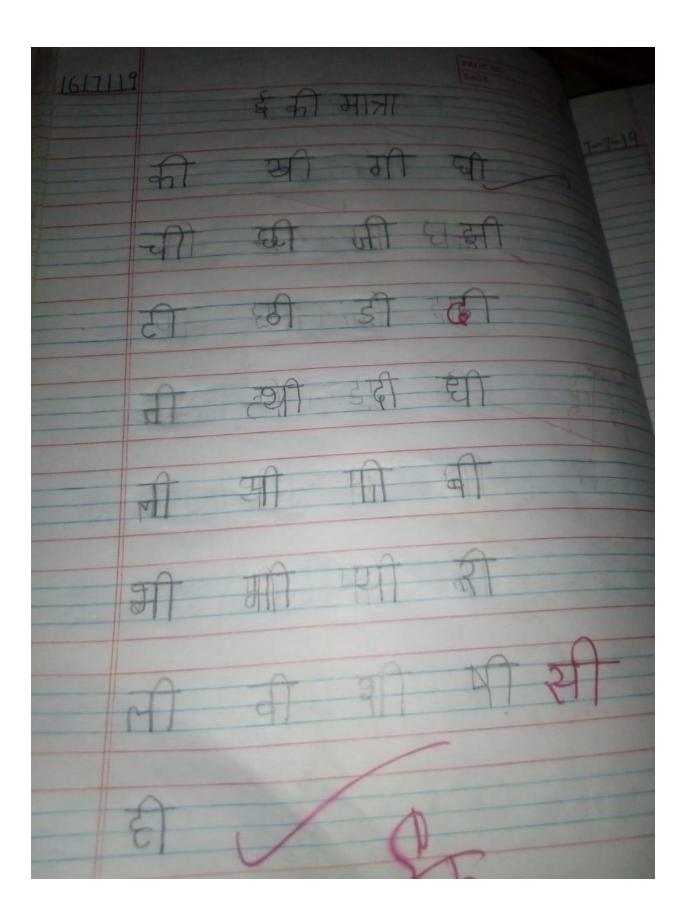
### रानी

# अब लिखते की बारी

| का + ली =                                  | ची + नी =                    |
|--|------------------------------|
| ल + ड़ + की =                              | झी + ल =                     |
| अ + स + ली =                               | म + क + ड़ी =                |
| दी + प + क =                               | म + छ + ली = *******         |
| गी + त = = = = = = = = = = = = = = = = = = | '<br>+ प + रा + सी = ''''''' |









CLASS - I

SUBJECT: HINDI ASSIGNMENT

ASSIGNMENT DATE: 12/05/2020 SUBMISSION

DATE: 14/05/2020







# अभ्यास

1. चित्र देखकर सही उत्तर का गोला ( ) भरिए। क. बकरी तलाश रही थी-



घास 🔘

ख. घास थी-



पानी 🔘



पीली 🔘

ग. अचानक उतरकर आ गई-



हरी 🔘



गिलहरी 🔘



बकरी (



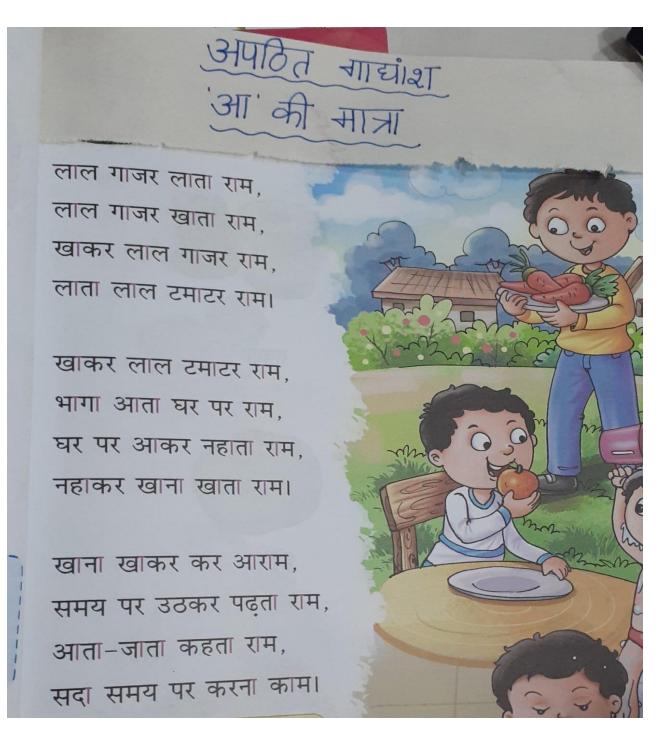



CLASS - I

SUBJECT: HINDI ASSIGNMENT

ASSIGNMENT DATE: 14/05/2020 SUBMISSION

DATE: 15/05/2020






# आ की मात्रा (1) का कमाल

| 12  | 07 |    |
|-----|----|----|
| 450 | 6  | 90 |

| 2. | 'आ' | लगाकर | नए | शब्द | बनाएँ। |
|----|-----|-------|----|------|--------|
|----|-----|-------|----|------|--------|

| कम | _ | काम                                     | ******** |
|----|---|---|----------|
| लत | - | *************************************** | कमा      |
| कर | _ | *************************************** |          |

3. देखो, समझो और 'आ' की मात्रा (।) लगाकर शब्द बनाओ।



#### संकेत

🛞 अध्यापक/अध्यापिका पहले प्रश्नों को स्वयं पढ़ें। बच्चे प्रश्न सुनकर सही उत्तर देंगे।

'आ' की मात्रा (⊺) की पहचान कराएँ।



# SANT NIRANKARI PUBLIC SCHOOL AVTAR ENCLAVE PASCHIM VIHAR

CLASS – I

SUBJECT: HINDI ASSIGNMENT

ASSIGNMENT DATE: 14/05/2020 SUBMISSION


DATE: 16/05/2020





धड़ाम से बैठ गई। उधर दीदी ने गिनती पूरी की और इधर हम सब गोला बनाकर बैठ गए।





एक था लाल।



एक पत्ता पीला और कत्थई रंग का था।



एक पत्ते पर नसें दिख रही थीं।



एक पत्ता कतरीला था।



एक पत्ते का डंठल एकदम सीधा था।

एक पत्ता झालर वाला था।







हमने पत्तों को छूकर देखा।



कोई पत्ता एक तरफ़ से मुलायम था



तो दूसरी तरफ़ से खुरदरा।



तो कुछ पत्ते बंदनवार जैसे लग रहे थे। मातिबिधि रिमझिम पाठ-प पते ही पते प्राठ-। बमीचे में जाओा। पते देखे तथा विभिन्न प्रकार के पत्तों से कोई आकृति बनाकर चिपकाओ।


#### SANT NIRANKARI PUBLIC SCHOOL AVTAR ENCLAVE, PASCHIM VIHAR MATHS WORKSHEET CLASS - I

### **Ch: 3 Ordinal Number**

Dated:- 08.05.2020

| Match up the numbers on the left to the | e words on the right. |
|---|-----------------------|
| 4th                                     | fifth                 |
| 1st                                     | seventh               |
| 9th                                     | sixth                 |
| 7th                                     | first                 |
| 2nd                                     | fourth                |
| 6th                                     | ninth                 |
| 3rd                                     | second                |
| 10th                                    | eighth                |
| <b>8th</b>                              | third                 |
| 5th                                     | tenth                 |

Name:



- Color the 1st child's pants red.
- Color the 3rd child's shirt blue.
- Color the 5th child's hair brown.
- Color the 6th child's shoes green.
- Color the teacher.

4 Cirl Hilberty

#### ORDINAL NUMBERS - FIND AND COLOR 1

| 1 <sup>st</sup> | 2 <sup>nd</sup> | 3 <sup>rd</sup> | 4 <sup>th</sup> | 5th   |
|-----------------|-----------------|-----------------|-----------------|-------|
| first           | second          | third           | fourth          | fifth |

#### 1) Color the second elephant.




2) Color the first bear.




3) Color the fourth snail.



4) Color the third cat.



5) Color the fifth dog.



#### SANT NIRANKARI PUBLIC SCHOOL AVTAR ENCLAVE, PASCHIM VIHAR MATHS WORKSHEET CLASS – I

# **Activity Sheet for revision**


Dated:- 15.05.2020

|                  | Ordinal Numbers up to 20th |                  |                 |       |
|------------------|----------------------------|------------------|-----------------|-------|
| Name:            |                            |                  |                 | 27/27 |
| Fill             | in the missing             | ordinal numb     | er in each ball | oon.  |
| 1 st             |                            |                  |                 |       |
|                  |                            |                  | 9 <sup>th</sup> |       |
|                  |                            | 13 <sup>th</sup> |                 |       |
| 16 <sup>th</sup> | 4                          |                  | 4               | 4     |

Name:

## **Ordinal Numbers**

a. Calor the 7th pear.



b. Color the 10th banana.



C. Color the 8th apple.



d. Color the 3rd cherry.



e. Color the 1st arange.

